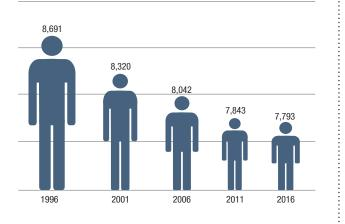
THE PAS AND KELSEY

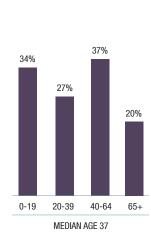
The Town of The Pas was incorporated in 1912 and was originally known as W'passkwayaw and later "Opasquia". The Rural Municipality of Kelsey was incorporated in 1997 and includes the communities of Wanless, Cranberry Portage and the region of Carrot Valley.

POPULATION CHANGE

Since 1996, population has decreased by 576 people. 2016 Median Age = 37

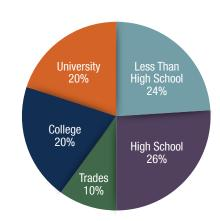


POPULATION BY AGE 2016 total population



EDUCATIONAL ATTAINMENT

2016 total population 15 year and over - 5700



MEDIAN MONTHLY SHELTER COSTS 2016 - OWNED DWELLING \$851 THE PAS \$592 KELSEY MEDIAN MONTHLY SHELTER COSTS 2016 - RENTED DWELLING \$666 THE PAS \$581 KESLEY MEDIAN VALUE OF DWELLINGS IN 2016 \$174,844 THE PAS \$200,185 KELSEY

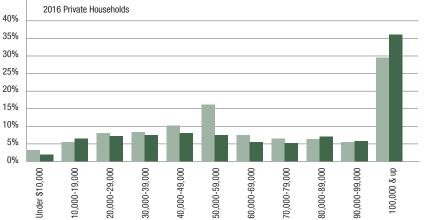
HOUSING TYPE IN 2016



THE PAS/KELSEY

MANITOBA

HOUSEHOLD INCOME

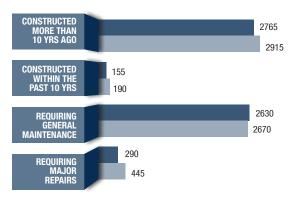


MEDIAN HOUSEHOLD INCOME



PRIVATE DWELLING CHARACTERISTICS

2016 2006

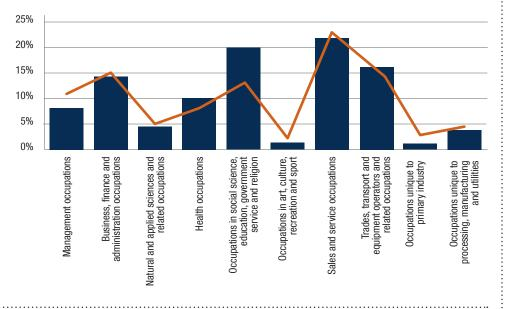


LOOK ÑORTH

INDUSTRY HIGHLIGHTS				
TOP 5 LARGEST INDUSTRIES				
Healthcare				
Education				
Retail				
Public administration				
Manufacturing				
GROWING INDUSTRIES (GROWTH OF OVER 10 JOBS FROM 2006-2016)				
Construction				
Healthcare				
Other services				
Professional, scientific and technical				
Finance and insurance				
Retail				

LABOUR FORCE BY OCCUPATION

Percentage of labour force - 2016

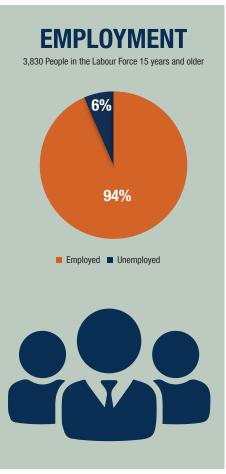


FOOTNOTES:

1. DATA SOURCE (UNLESS NOTED OTHERWISE) STATISTICS CANADA, CENSUS OF POPULATION, 2016 CATALOGUE NO. 98-316-X2016001

2. DATA SOURCE FOR POPULATION AND INCOME: STATISTICS CANADA, CENSUS OF POPULATION, 2016 CATALOGUE NO. 98-316-X2016001; 2011 NHD, CATALOGUE NO.

- 99-004-XWE; 2006 COMMUNITY PROFILES; 2001 COMMUNITY PROFILES AND 1996 PROFILE OF CENSUS DIVISIONS AND SUBDIVISIONS. 3. DATA SOURCE FOR LABOUR: STATISTICS CANADA, CENSUS OF POPULATION, 2016 CATALOGUE NO. 98-316-X2016001; 2006 COMMUNITY PROFILES.
- 4. DATA ROUNDING WILL IMPACT TOTALS AND PERCENTAGES, MOST NOTABLY IN SMALLER COMMUNITIES.



■ THE PAS/KELSEY ■ MANITOBA

COMMUTING FLOW

# OF WORKERS	RESIDENCE	PLACE OF WORK
2125	The Pas	The Pas
130	The Pas	OCN
20	The Pas	Unorganized*
220	Unorganized	The Pas
315	OCN	The Pas
40	Winnipeg	The Pas
580	Kelsey	The Pas
140	Kelsey	Kelsey
75	Kelsey	Flin Flon
35	Kelsey	OCN
20	Unorganized	Kelsey

* DIVISION NO 21 UNORGANIZED

......

LABOUR FORCE BY INDUSTRY

INDUSTRY	PERSONS IN Labour Force in 2016	CHANGE IN Labour Force 2006-2016
Healthcare and social assistance	695	50
Educational services	500	-90
Retail trade	490	10
Public administration	450	-10
Manufacturing	290	-190
Accommodation and food services	290	-145
Construction	205	120
Transportation and warehousing	195	-20
Other services (except public administration)	150	50
Arts, entertainment and recreation	105	5
Professional, scientific and technical	95	25
Forestry, fishing, hunting and ag.	90	-100
Finance and insurance	65	20
Utilities	60	0
Administrative and support, waste management	45	-45
Information and cultural industries	40	5
Wholesale trade	25	-50
Real estate and rental and leasing	25	-10
Mining and oil and gas extraction	15	-50
Management of companies	0	0

LOOK ÑORTH

BUSINESS HIGHLIGHTS

BUSINESS TYPE	NUMBER OF BUSI- NESSES	NUMBER OF JOBS
Schools and educational services	9	407+
Restaurants	26	240+
Food, seafood and beverage merchant wholesalers	5	211+
Paper mills	1	200+
General hospitals	1	200+
Food and beverage stores	8	147+
Accommodations	21	129+
Social services including day care	18	128+
Local public administration	3	125+
Rail transportation	3	125+
Motor vehicle and parts dealers	10	121+
Membership and religious organizations	20	101+
Air transportation	6	71+
Nursing and residential care facilities	4	61+
Heavy and civil engineering construction	1	50+
Home and building centres	4	50+

Footnote:

1. This list of businesses are located in The Pas and the RM of Kelsey and have a corporate income tax account, payroll deduction account, GST account, report business income on personal income tax, or are a charity.

2. Data source: December 2019 Business Location Counts by CSD (Manitoba)

INFRASTRUCTURE / UTILITIES

TELECOMMUNICATIONS

Telephone (Landline/cell service) High Speed Internet Wireless internet Carriers: Bell MTS, Telus, Rogers Xplornet, Genestelecom



ELECTRICITY

Manitoba Hydro



HIGHWAYS #10 - RTAC #60 - Class A1 #283 - A1 Winter Road map: https://www.gov.mb winter/maps.html

RAIL

KC Rail http://www.krcrail.ca/route-map Via Rail https://www.viarail.ca/en/explore-our-destinations/stations/prairies-and-northern-manitoba/list Hudson Bay Railway http://arcticgateway.com/the-gateway/#railway



AIRPORTS

The Pas/Grace Lake Airport (YQD/CYQD) Carriers: Calm Air, Wings Over Kississing Good Spirit Air, Perimeter Aviation, Missinippi Airways, Cranberry Air



WATER/WASTEWATER

Water (Kelsey) - \$24.33 Service Charge Water and Sewer (The Pas)

- First 20,000 Gallons \$15.68; Quarterly Service Charge \$42.47
- Bulk water \$14.00/thousand gallons



TOTAL NUMBER OF BUSINESSES 640

TOTAL NUMBER OF JOBS Over 3500

Business Opportunities: Town of The Pas, RM of Kelsey, LUD of Cranberry Portage

Contacts:

Graham Kahler, CAO Town of The Pas (204-627-1107)

Gerry Hlady, CAO RM of Kelsey (204)623-7474

Stephanie Taylor, LUD Cranberry Portage (204) 472-3219

Commercial/Industrial Buildings for Sale

Contacts:

Gerry Hlady, CAO RM of Kelsey (204)623-7474

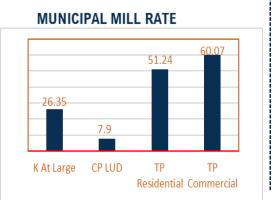
Stephanie Taylor, LUD of Cranberry Portage 204-472-3219

Remax http://www.remax-thepas.com/showcase/commercial

Royal LePage https://www.royallepage.ca/en/mb/the-pas/

LOOK ÑORTH

TAXES



PROVINCIAL INCOME TAX Up to \$33,389 = 10.80% Up to \$72,164 = 12.75% Over \$72,164 = 17.40% PROVINCIAL SALES TAX Federal GST = 5% Provincial PST—7%

TAXABLE ASSESSMENT (2016) (Building, Property and Grants)

Town of The Pas \$196,876,450

RM of Kelsey (includes Cranberry Portage) \$93,074,550

ADDITIONAL COMMUNITY CONTACTS

LOCAL ATTRACTIONS AND EVENTS

Northern Manitoba Trappers Festival	The Pas and District Chamber of Com-	Trent Allen www.thepaschamber.ca
Opasquia Agriculture Fair and Exhibition		
Canada Day	The Pas Community Development	info@townofthepas.ca
Clearwater Lake Provincial Park	Corporation	
Summer Artisan Markets	Northwestern Manitoba Fishing Lodges	https://manitobafishingtrips.com/northwestern- manitoba-fishing-lodges/
Christmas Craft Sale	Travel Manitoba, Manitoba North	https://www.travelmanitoba.com/manitoba-north/
Trout Challenge	Travel Manitoba	https://www.travelmanitoba.com/manitoba-north/
Kiosk Grassy River	Northern Travel Guide 2019	things-to-do/northern-travel-guide/
Sam Waller Museum	Travel Manitoba Blog	https://www.travelmanitoba.com/blog/post/10-things -you-absolutely-need-to-do-in-the-pas/

COMMUNITY CONTACTS

Jerry Hlady, CAOStephanie TaylorGrahamRM of KelseyLUD of Cranberry PortageTown ofBox 578Box 209Box 870The Pas, MB R9A 1K6Cranberry Portage, MBThe PasPhone: 204-623-7474Phone: 204-472-3621Phone: 2Email: rmkelsey@mts.netEmail: ludcran@mymts.netEmail: ir

Graham Kahler, CAO Town of The Pas Box 870 The Pas, MB R9A 1K8

Phone: 204-627-1107 Email: info@townofthepas.ca



LOOK NORTH CONTACTS

Contact your local Look North offices for more detailed information about statistics or business data for your community. Your local contacts are:

Stephanie Johnson (for LUD of Cranberry Portage) Look North Economic Development Advisor 800 – 31 Main Street Flin Flon, MB R8A 0T7 Phone: (204) 271-0154 Email: sjohnson@cedf.mb.ca

Shannon Goulet (for Town of The Pas and RM of Kelsey) Look North Economic Development Advisor P. O. Box 10548 Opaskwayak, MB R0B 2J0 Phone: (204) 627-8139 or (204) 620-0233 Email: <u>sgoulet@cedf.mb.ca</u>

